

## GOVERNOR'S TASK FORCE ON REDUCING PRESCRIPTION DRUG PRICES

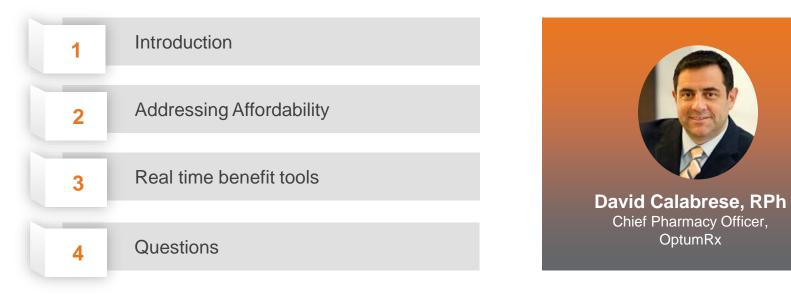
STATE OF WISCONSIN

# **Real Time Benefit Tools:**

Empowering better choices for members, care providers, and plan sponsors

State of Wisconsin Governor's Task Force on Reducing Prescription Drug Costs







We **simplify** the pharmacy experience and provide **access** to **affordable** medications to **champion** healthy lives for **everyone** 



Health for you, healthy for your wallet Guarantee consumers access to the best cost options for their needs



No-stress pharmacy care

Make it easy for consumers to order and receive the medication they need when they need it

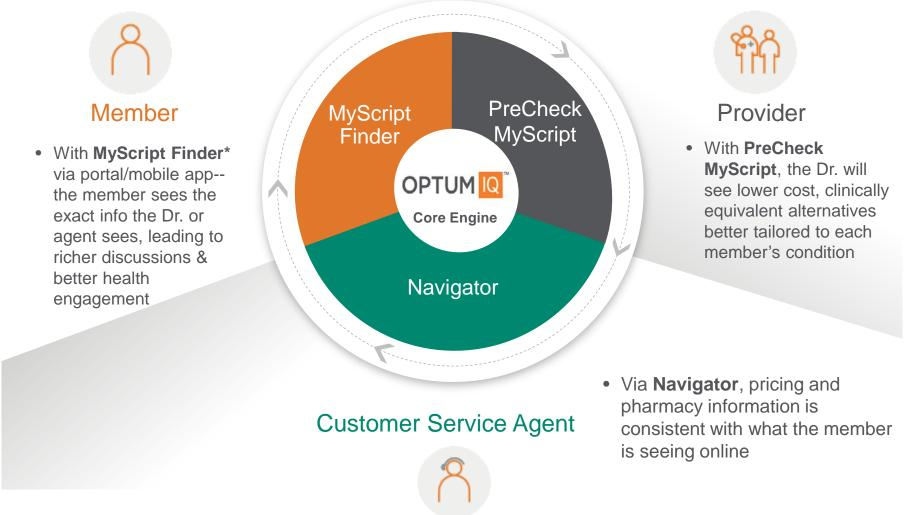


#### Your advocate in good health

Proactively provide advice and expertise to promote the best health outcomes for consumers



### One core engine driving a consistent experience





### MyScript Finder™: Pricing medications has never been so simple

Our digital precision pricing tool delivers greater pricing clarity, consistency, and transparency.

#### Precision pricing

Members can view targeted pricing specific to their benefits and compare medication options

#### Pricing transparency

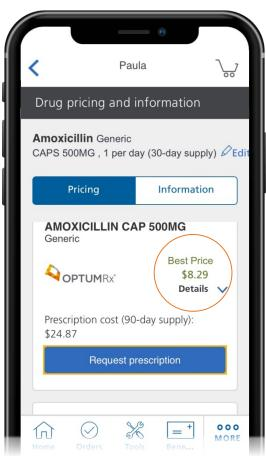
Members know their cost before visiting the pharmacy or other purchasing avenues

#### **Best-price option**

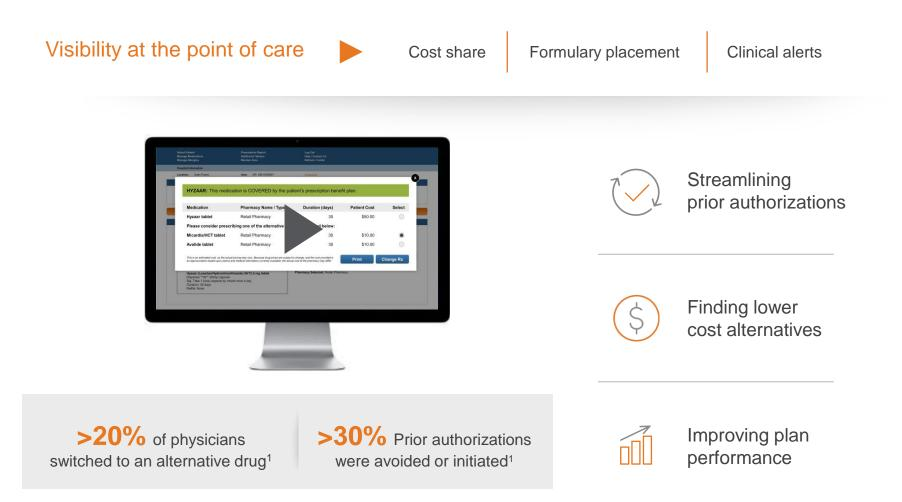
To promote savings opportunities the *Best-Price* displays first

#### Offers savings opportunities

Identifies lower-cost alternatives based on members unique plan



### Empowering physicians with PreCheck MyScript<sup>®</sup>





1. 2017 PreCheck MyScript program results

### PreCheck MyScript<sup>®</sup>

Better clinical decisions which leads to lower costs for patients, better adherence and health outcomes

| Member  | Client  | Pharmacist  | Physician   |
|---|---|---|---|
| <ul> <li>\$225 per script savings<sup>5</sup></li> <li>Up to 4% higher<br/>medication adherence<sup>2</sup></li> <li>80% shift from 3 tier<br/>medications to lower<br/>tier<sup>3</sup></li> </ul> | <ul> <li>\$415 benefit plan savings<br/>per switch<sup>1</sup></li> <li>Higher medication<br/>adherence<sup>2</sup> may lead to<br/>lower Total Cost of Care</li> </ul> | <ul> <li>\$1.78 per script<sup>1</sup></li> <li>32% pharmacist<br/>administrative cost<br/>savings with PCMS<sup>1</sup></li> </ul> | <ul> <li>50 min time savings per avoided PA<sup>1</sup></li> <li>\$41 savings per avoided PA<sup>1</sup></li> <li>Within EMR work stream</li> <li>80% access in 2020<sup>1</sup></li> </ul> |
| 2020 Performant   | Ce <sup>4</sup>   |   |   |

- 402K+ Providers Utilizing >1.5M Members/month impacted
- <2 sec Application response time



~20% of all transactions with an alternative resulted in a drug change<sup>1</sup>

>30% of PreCheck MyScript prior authorizations were initiated electronically or avoided<sup>1</sup>



1-5. Full citations in notes

| Access  | Adoption and Utilization                                      | Value Delivery   |
|---|---|--|
| Expanding real-time benefit-check availability                            | Delivering relevant workflows in ways users prefer to consume | Implement strategic business<br>enhancements   |
| <ul> <li>Maximize Provider access<br/>through EMR partnerships</li> </ul> | <ul> <li>Add medical diagnosis codes</li> </ul>               | <ul> <li>Display pharmacy channel<br/>options (home<br/>delivery/specialty)</li> </ul> |
| <ul> <li>Broaden provider access to<br/>include the Pharmacist</li> </ul> | for additional opportunities                                  | <ul> <li>Advance clinical<br/>integration and messaging</li> </ul>                     |
| Pottor 20% of   | scripts with alts switched <sup>3</sup>                       | higher adherence <sup>4</sup>  |

Better Outcomes 20% of scripts with alts switched<sup>3</sup>
80% tier 3 shifts to lower tier drugs<sup>3</sup>

4% higher adherence<sup>4</sup>>30% of PAs initiated or avoided<sup>3</sup>





